



WalkScore ® WALKABLE NEIGHBORHOOD







Source: ESRI

Retail Leasing Information:

Craig Semmelmeyer

Craig@mspsinc.com Direct: 925-444-3102

Caffe Mocha

MSPSINC.COM 888-322-MAIN







Exclusively represented by:



Blocks away from:







*Each campus hosts over 2,000 medical professionals and students.

Assembly is within a short walk or bike ride from BART. Conveniently located on Broadway and 30th Street.



with new prominent storefront with preserved and restored facades, historic signage, and a setback residential tower.

Retail Leasing Information:


Craig Semmelmeyer (Lic. 01087433)

Craig@mspsinc.com Direct: 925-444-3102

MSPSINC.COM 888-322-MAIN

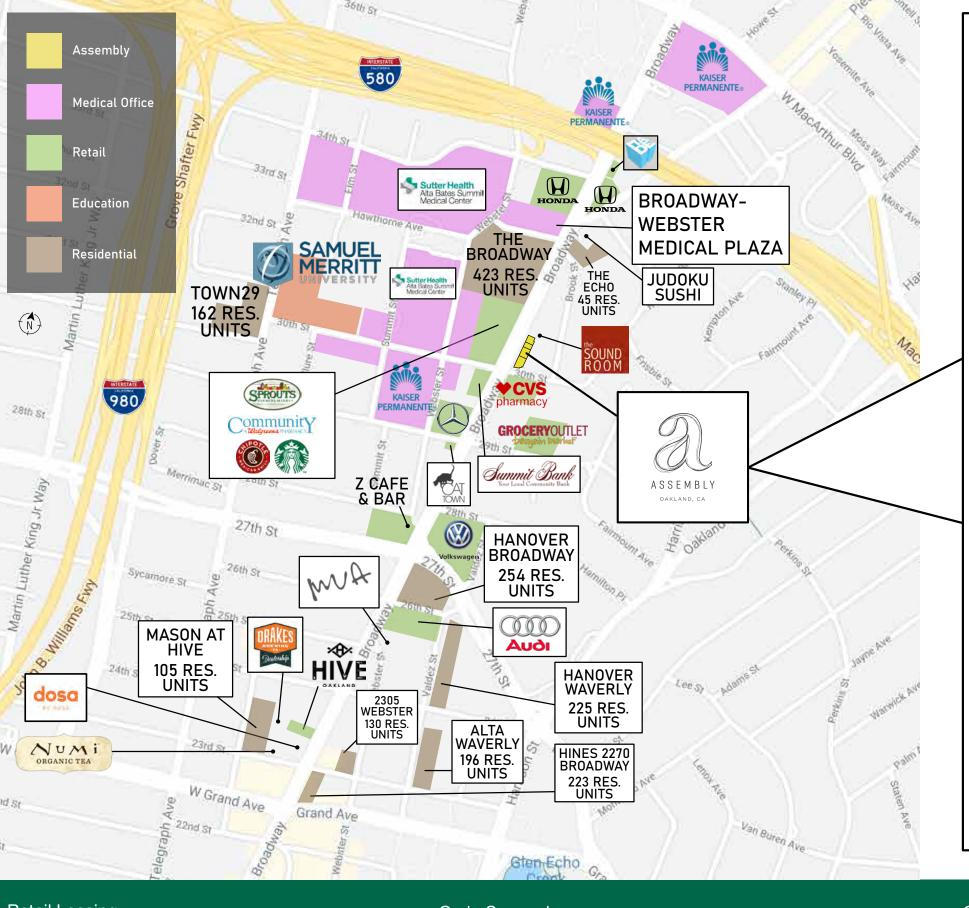


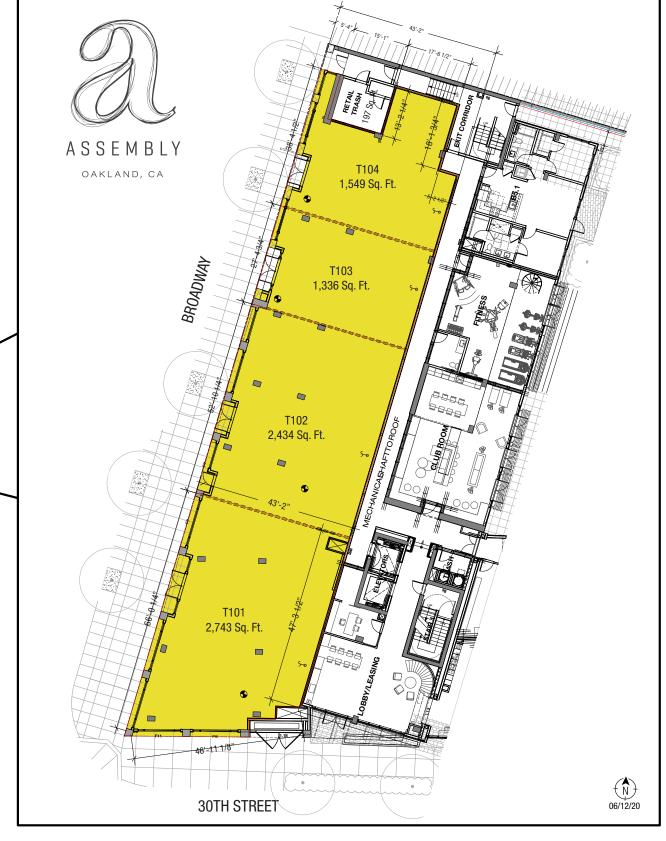




The information contained in this document has been secured from sources we believe reliable, but we make no representations or warranties, expressed or implied, as to the accuracy of the information. References to square footage or age are approximate. We make no representations or warranties that the Premises are free of environmental hazards or that the Premises are suitable in all respects to your contemplated use. You should conduct an independent investigation of all pertinent property information. We bear no liability for any errors, inaccuracies or omissions.

Developed by:





Retail Leasing Information:

Craig Semmelmeyer (Lic. 01087433)

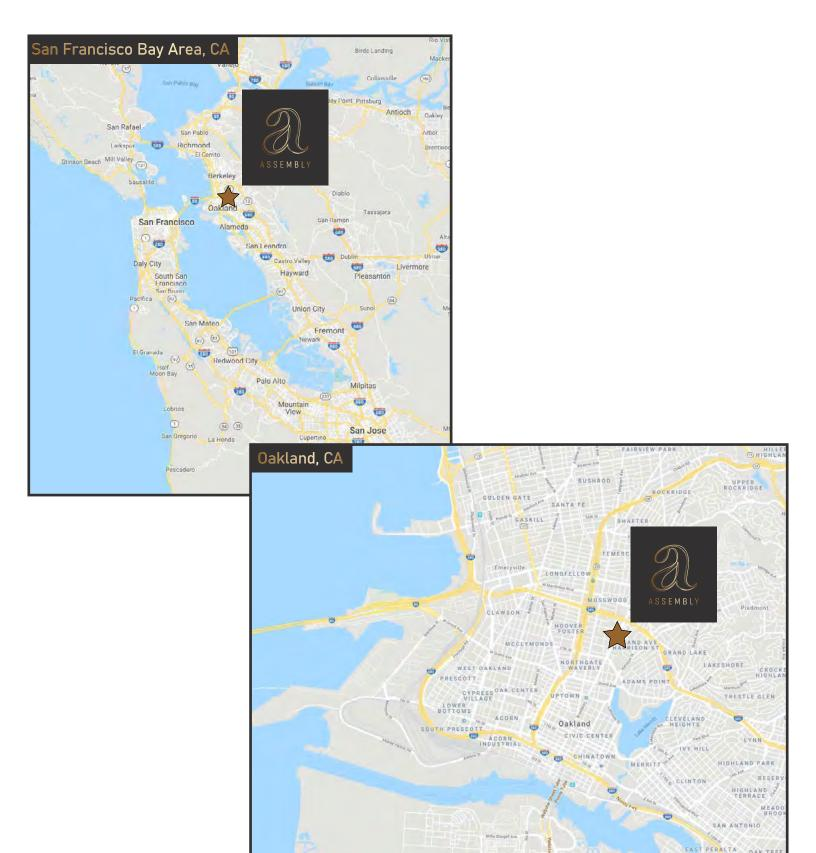
Exclusively represented by:

Craig@mspsinc.com Direct: 925-444-3102 MSPSINC.COM 888-322-MAIN









Retail Leasing Information:

Craig Semmelmeyer (Lic. 01087433) Craig@mspsinc.com Direct: 925-444-3102

MSPSINC.COM 888-322-MAIN

PROPERTY SERVICES, INC

